

IBM Cognos Performance Management via Planning, Reporting, Analysis

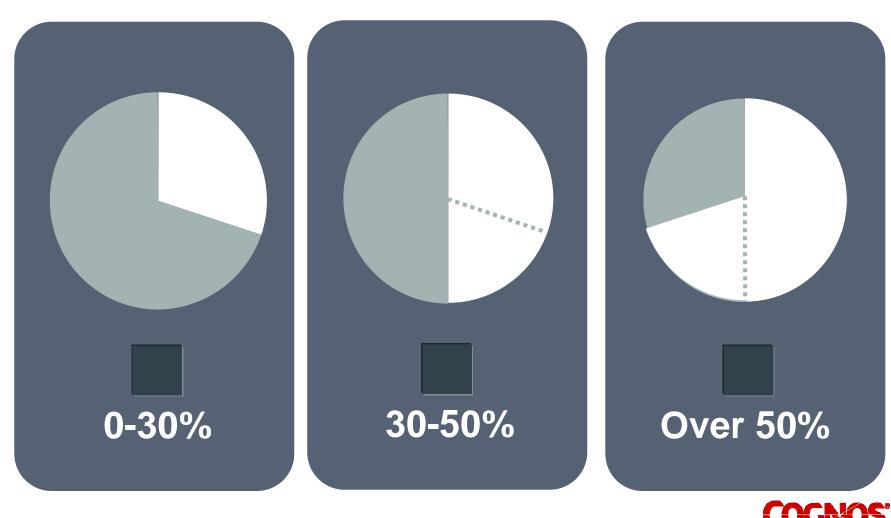









# Amount of information managers receive that has no value

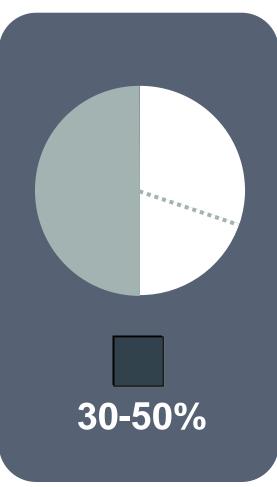


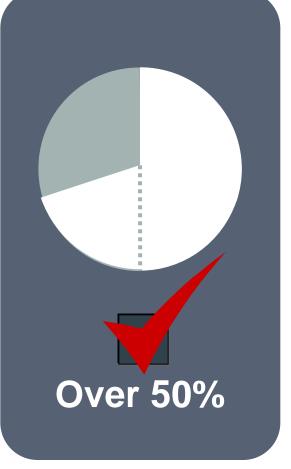




# Amount of information managers receive that has no value














# How much time do managers waste each day, searching for information?




















# Time managers waste each day searching for information












#### What percentage of managers accidentally use the wrong information at least once a week?



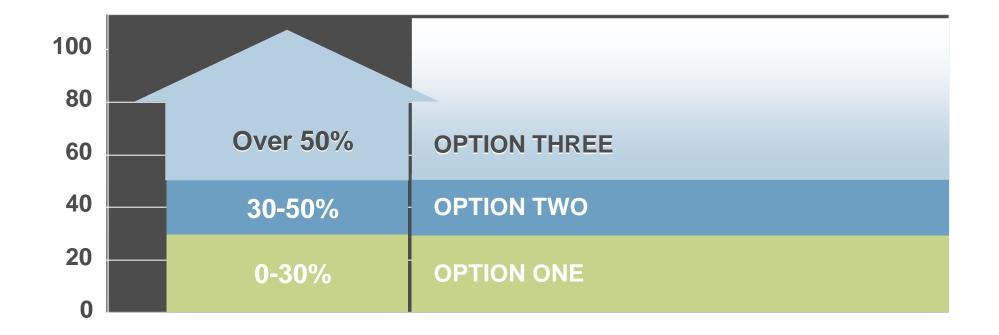






#### What percentage of managers accidentally use the wrong information at least once a week?



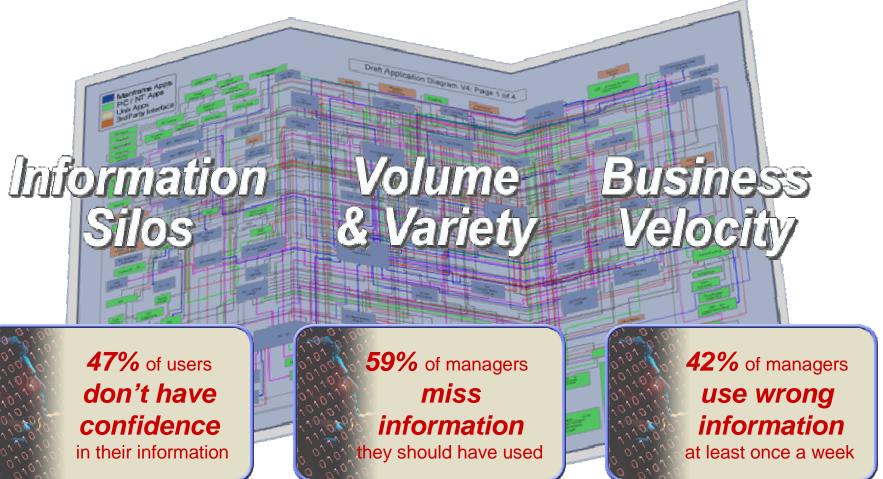








# Key Challenge is Unlocking the Value of Information

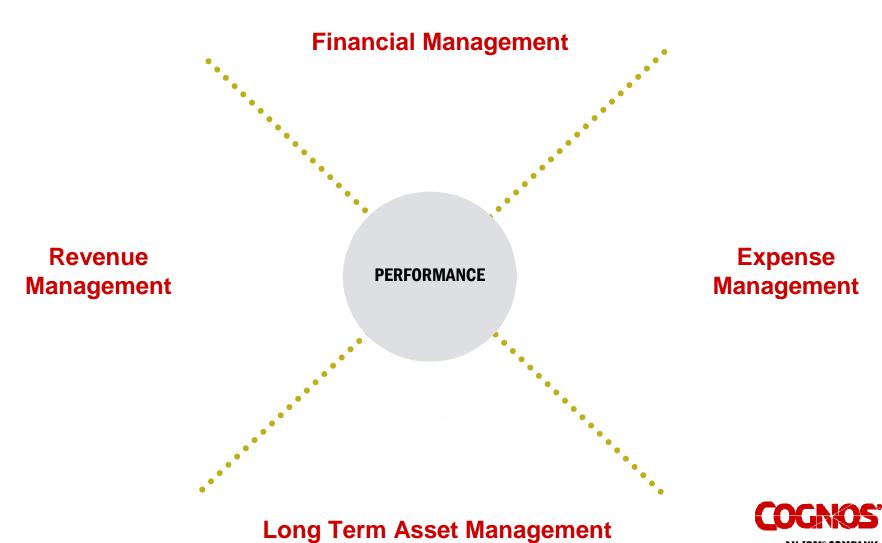






AN IBM® COMPANY

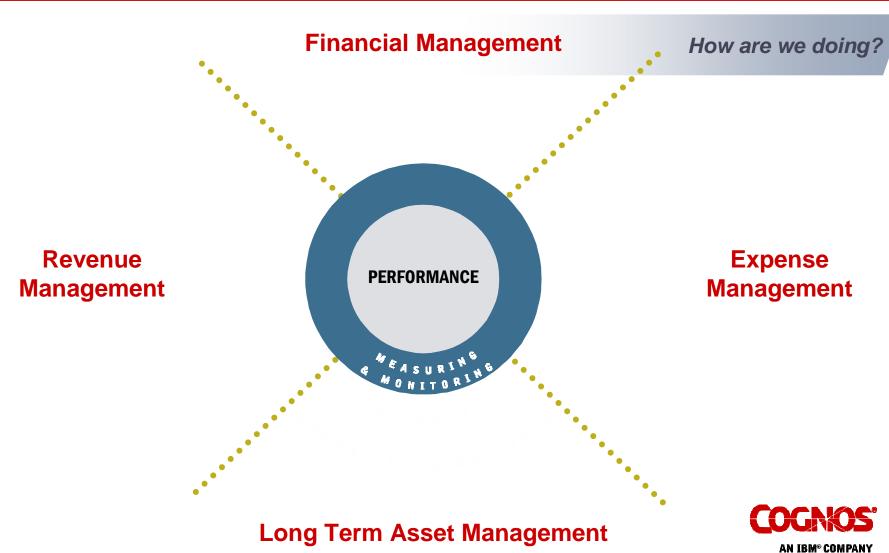
### Performance Management







### **Performance Management**

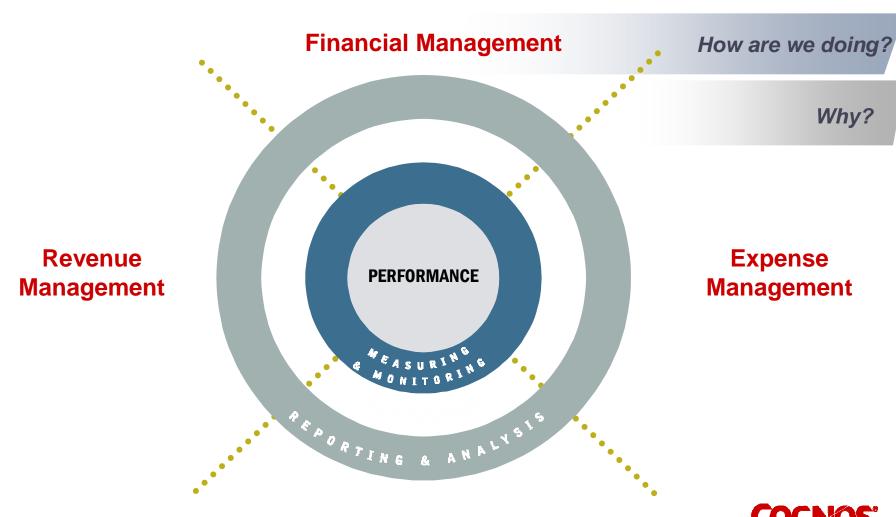






AN IBM® COMPANY

### Performance Management

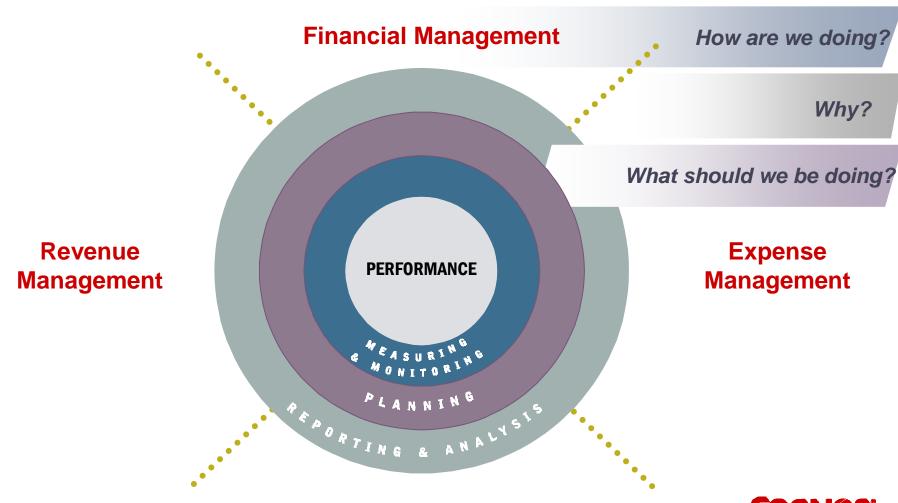


**Long Term Asset Management** 





### **Performance Management**



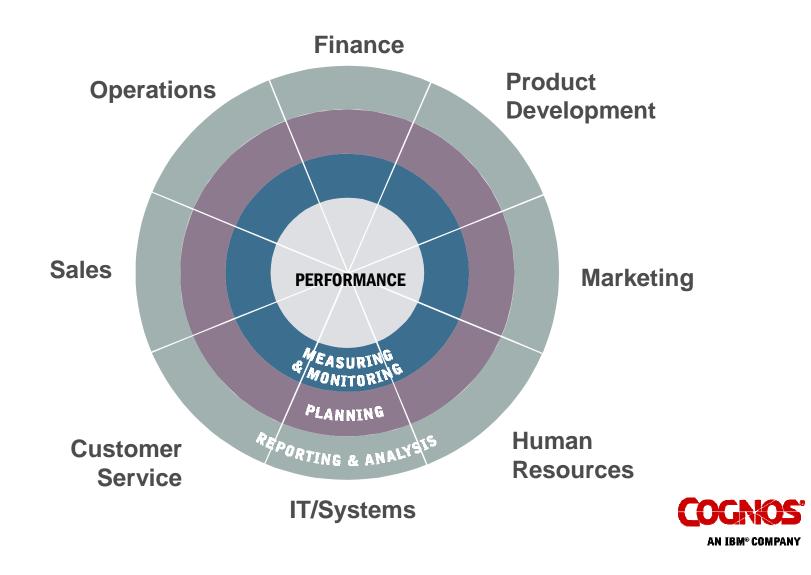
**Long Term Asset Management** 





### Performance Management Framework for Coordinated Decision Making

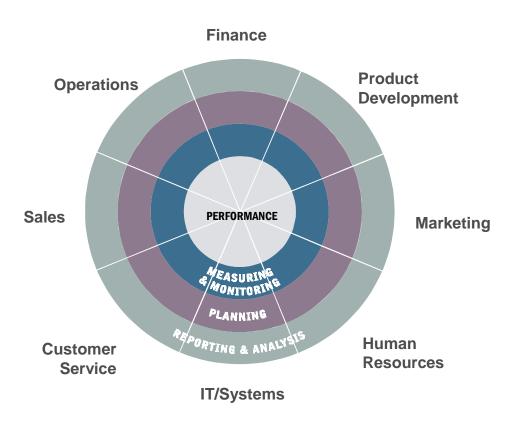








#### A System for Performance Management



- Shared Understanding
  - What has happened
  - Why it happened
  - What needs to be done

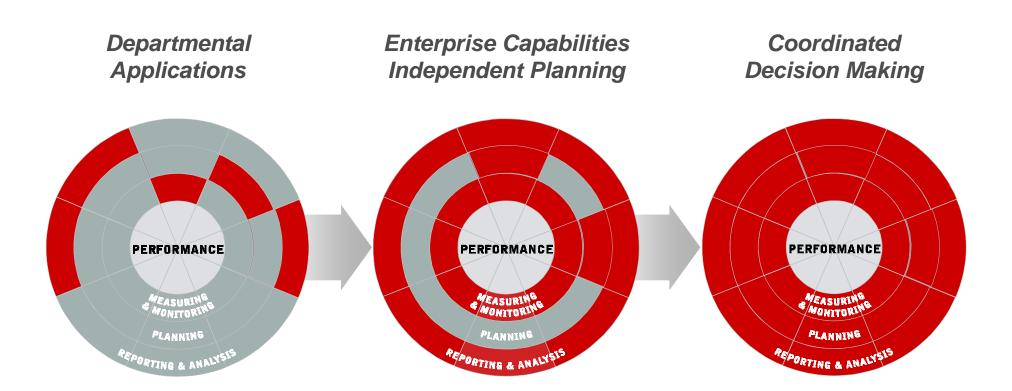
Information Prioritized by Strategy





### IBM

# The Performance Management Journey Customer Phases



What do you need to support your Performance Management Journey?





AMR Research technology, people, process



Source: AMR Research BI/PM maturity model - technology, people, process



**Orchestrating** 

Step 4:

#### AMR Research technology, people, process

#### Step 3: **Collaborating**

Where are we going?

Are we all on the same page?

Step 2: **Anticipating** 

Where are we now?

#### Step 1: Reacting

#### Where have we been?

- · Project based departmental approach
- Function-specific metrics
- Use of spreadsheets/ manual processes
- · Focus on data access. reducing report cycle time
- Last business cycle view

AN IBM® COMPANY

Source: AMR Research BI/PM maturity model - technology, people, process



AMR Research technology, people, process

Step 4: Orchestrating

### Step 3: Collaborating

Are we all on the same page?

### Step 1: Reacting

#### Where have we been?

- Project based departmental approach
- Function-specific metrics
- Use of spreadsheets/ manual processes
- Focus on data access, reducing report cycle time
- Last business cycle view

### Step 2: Anticipating

Where are we now?

- Projects more strategic, visible across depts.
- Functions are largely siloed
- VP-level accountability
- Tools & business process based dashboards prominent
- Focus on bottom-line performance (cost savings);
- · Current status view

Where are we going?



Source: AMR Research BI/PM maturity model - technology, people, process



AMR Research technology, people, process

### **Anticipating**

#### Where are we now?

Step 2:

- Projects more strategic, visible across depts.
- · Functions are largely siloed
- VP-level accountability
- Tools & business process based dashboards prominent
- · Focus on bottom-line performance (cost savings);
- · Current status view

#### Step 4: **Orchestrating**

Are we all on the same page?

#### Step 1: Reacting

#### Where have we been?

- Project based departmental approach
- Function-specific metrics
- Use of spreadsheets/ manual processes
- Focus on data access. reducing report cycle time
- Last business cycle view

#### Step 3: **Collaborating**

#### Where are we going?

- Multi-department, across silos
- Collaborative, accountable, coordinated
- Operational/financial metrics from the top
- Integrated planning aligns resources across groups
- Focus on performance improvement





### IBM

### Performance Management Maturity Model

AMR Research technology, people, process

### Step 1: Reacting

#### Where have we been?

- Project based departmental approach
- Function-specific metrics
- Use of spreadsheets/ manual processes
- Focus on data access, reducing report cycle time
- Last business cycle view

### Step 2: Anticipating

#### Where are we now?

- Projects more strategic, visible across depts.
- Functions are largely siloed
- VP-level accountability
- Tools & business process based dashboards prominent
- Focus on bottom-line performance (cost savings);
- Current status view

### Step 3: Collaborating

#### Where are we going?

- Multi-department, across silos
- Collaborative, accountable, coordinated
- Operational/financial metrics from the top
- Integrated planning aligns resources across groups
- Focus on performance improvement

### Step 4: Orchestrating

### Are we all on the same page?

- Performance culture exists
- Top down executive buy-in
- Single consistent view of the enterprise
- Goal setting cascades through operational areas
- Integration with service-level agreements





Step 1:

Reacting

Where have we been?

### IBM

### **Performance Management Maturity Model**

AMR Research technology, people, process

Step 4: Orchestrating

Step 2: Anticipating

Where are we now?

?%

Step 3: Collaborating

Where are we going?

?%

Are we all on the same page?

?%

COGNOS°
AN IBM® COMPANY



Step 1:

Reacting

Where have we been?

35%

### IBM

### **Performance Management Maturity Model**

AMR Research technology, people, process

Step 4: Orchestrating

Step 2: Anticipating

Where are we now?

**55**%

Step 3: Collaborating

Where are we going?

7%

Are we all on the same page?

3%

COGNOS°
AN IBM° COMPANY





#### WHAT IS NEEDED?

#### Enterprise-class platform

 Reliable and scalable software that is low cost to deploy, manage and maintain

Complete, consistent view of information, anytime, anywhere

 Capabilities for all user communities to ensure access to the right information for better decision-making

#### Solutions based on Best Practices

Analytic Applications, Services,
 Support and more that accelerate deployment and success







#### WHAT IS NEEDED?

- Enterprise-class platform
  - Reliable and scalable software that is low cost to deploy, manage and maintain
- Complete, consistent view of information, anytime, anywhere
  - Capabilities for all user communities to ensure access to the right information for better decision-making
- Solutions based on Best Practices
  - Analytic Applications, Services,
     Support and more that accelerate deployment and success






# Information On Demand Unlocking the Business Value of Information for Competitive Advantage



Customer & Product Profitability Financial Risk Insight Workforce Optimization Dynamic Supply Chain Multi-Channel Marketing

Better Business
Outcomes

#### Optimization



Automation

#### **Business Optimization**

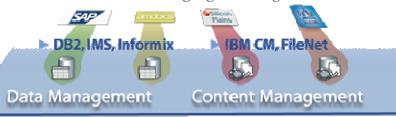


### Business Intelligence & Performance Management

Better understand & improve business performance



Leveraging Existing Investments



### Information Integration, Warehousing & Management

Single version of the truth... managed over time... flexible architecture

#### **Efficient & Solid Foundation**

Establish & manage data and content over its lifecycle

Other Information & Application Sources

PeopleSda.







#### **Enterprise-class platform**

**Enterprise-class Deployment and Management** 

Performance, Quality, Conformance

COGNES

0

Purpose-built
Web Services-based SOA

Foundation for BI and Performance Management

Open Data Access, Flexible Information Packaging





# IBM can provide everything needed to === unlock the business value of information

Expertise and Services

Market leading industry expertise, strategy and implementation services

Leveraging Information

Market leading Business
 Intelligence and Performance
 Management software

**Establishing Trusted Information** 

Market leading InformationIntegration and Management software

Reliable, Scalable Hardware

Market leading servers and storage







#### WHAT IS NEEDED?

- Enterprise-class platform
  - Reliable and scalable software that is low cost to deploy, manage and maintain
- Complete, consistent view of information, anytime, anywhere
  - Capabilities for all user communities to ensure access to the right information for better decision-making
- Solutions based on Best Practices
  - Analytic Applications, Services,
     Support and more that accelerate deployment and success







### All Capabilities in One Product

- Query
- Reporting
- Analysis
- Dashboarding
- Scorecards
- Event Management
- Planning & Budgeting
- Consolidation



Eliminates need for multiple tools, lowering costs and easing standardization





#### **Cognos 8 Go - Consumer Modes**

Find text in: Entire entry

- Cognos 8 Go!Office
- Cognos 8 Go!Search
- Cognos 8 Go!Mobile

Consumer Electronics



Search (a) Advanced ×

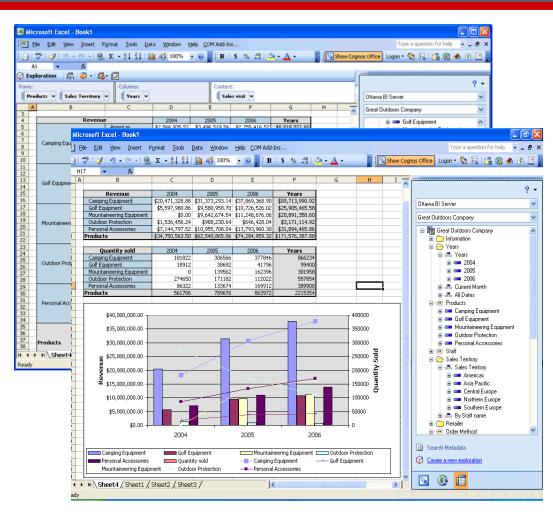




#### **Cognos 8 BI Analysis for Microsoft Excel**

## Excel-based exploration and analysis capability for the business user:

- Provides self-service drag-and-drop exploration
  - ➤ Intuitive integrated UI
  - > Multidimensional
- Provides access to a single, trusted source of secure BI data
  - > Refresh on demand
- Leverages full Excel interaction to support analysis, data and formatting
  - ➤ Formula-based; Linked calculations









#### Cognos Now! - Operational Dashboards



#### Continuous visibility

- For critical, intra-day monitoring
- Aggregated across multiple systems
- Data and process views

#### Flexible user interface

- Self-service model
- User-defined thresholds, alerts
- Graphical watch points

#### Role-based delivery

- Role based <u>data level</u> security
- Customization by end users

#### Collaboration

- Built-in workflow/collaboration
- Complete loop from discovery to action






#### WHAT IS NEEDED?

#### Enterprise-class platform

- Reliable and scalable software that is low cost to deploy, manage and maintain
- Complete, consistent view of information, anytime, anywhere
  - Capabilities for all user communities to ensure access to the right information for better decision-making

#### Solutions based on Best Practices

Analytic Applications, Services,
 Support and more that accelerate deployment and success







#### **Blueprints**





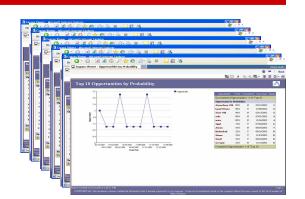




#### **Breadth of Cognos Solutions for SAP**

#### Cognos Data Adapter for mySAP

- Out-of-the-box connectivity to all mySAP modules
- Provides extensibility for additional BI authoring
- Leverages RFCs and BAPIs (SAP Certified Interface)
- Supports any language
- Delivered as part of Cognos 8 BI (Additional Support Fee)



#### Cognos 8 Report Packs for mySAP FI/CO

- 60+ out-of-the-box, commonly-used, customizable reports
- Framework Manager Model and Subject Area Views
- All built with Cognos 8 BI
- English only
- Packaged and sold separately







### **IBM Cognos Services**









#### **Our Commitment:**



Innovation that drives performance

Solutions for your success

Partnership for the journey





