

Simplicity is What's next in Business Analysis

Rogier Verheij

Vice President Benelux, Central & Eastern Europe, Turkey and Israel





Simplifying Analysis For Everyone

What are the definitions of that?

SAFE



17 months	vs	Days
Busload of IT experts	VS	One developer part time
Weeks of training	vs	No training at all

"Strategic"	VS	"Addictive"
Top down	VS	Power to the masses
The enlightened few	VS	The wisdom of the crowd

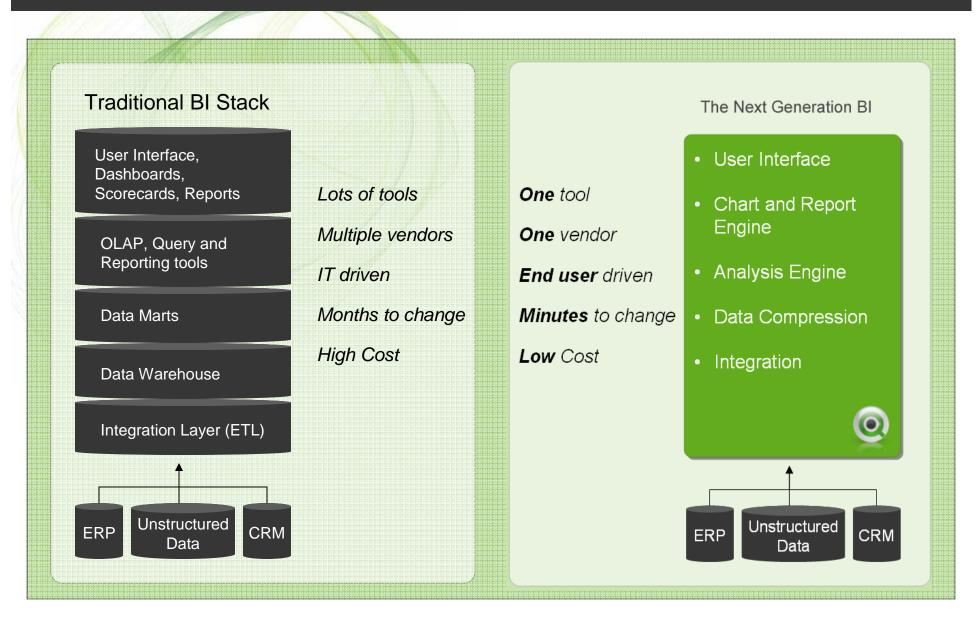
Simplifying Analysis For Everyone

Separate tools for analysis, reporting, query, dashboarding, vs simulation and communication





Providing An Integrated Approach





A Fundamental Difference

Patented In-Memory Associative Technology

What



Associative

- Thought driven
- Natural
- Freeing
- Flexible
- Collaborative
- Personal
- Empowering

How

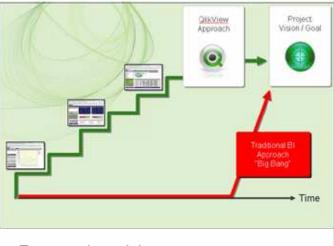


In Memory

- Fast
- Light impact
- Visually Interactive
- Summary and Detail
- Portable
- Simple
- Inexpensive
- Integrative

The Power of Simplicity





• Easy and no risk

QlikView

The approach

R&D and IT

- Product Portfolio Analysis
- Product / Project Management
- System Performance Controlling
- Service Level Reporting
- Infrastructure Planning / Sizing





Executive

- Balanced Scorecard
- Performance Management
- Predictive Analysis
- What-if Analysis
- Activity-Based Management

Finance & HR

- Financial Consolidation Reporting
- P&L Analysis by Division / Business Unit
- IFRS / GAAP / SOX Compliance
- Risk Management & Sustainability Report
- Workforce and Benefits Analysis







Sales, Marketing, Service & Web

- Sales Planning Analysis
- Customer Analysis
- Campaign Performance Analysis
- Product Profitability / Price Waterfall
- Contact Center / SR Performance

Operations

- Production Planning & Scheduling
- Production Management
- Quality Management
- Six Sigma / Process Analysis
- Plant / Equipment Maintenance Analysis



Dashboard
Analysis
Reporting



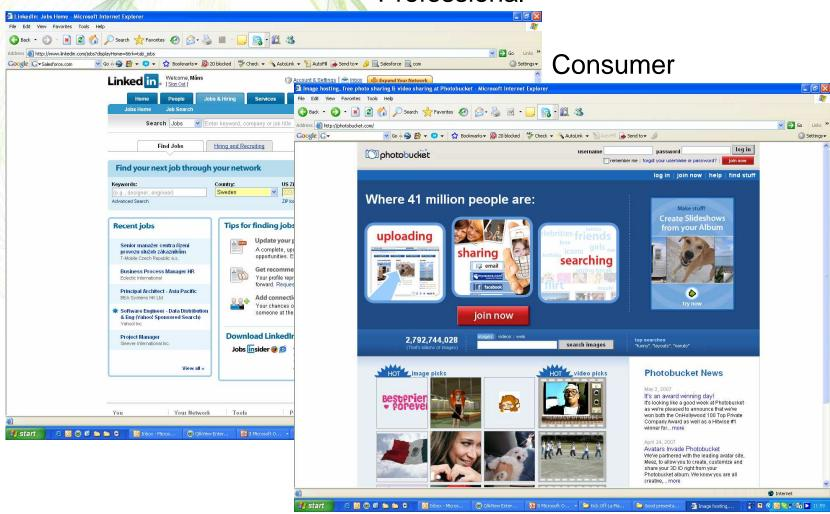
Supply Chain

- Demand Planning
- Procurement Analysis
- Supplier Performance
- Inventory and Warehouse Management
- Logistics & Fulfillment Analysis



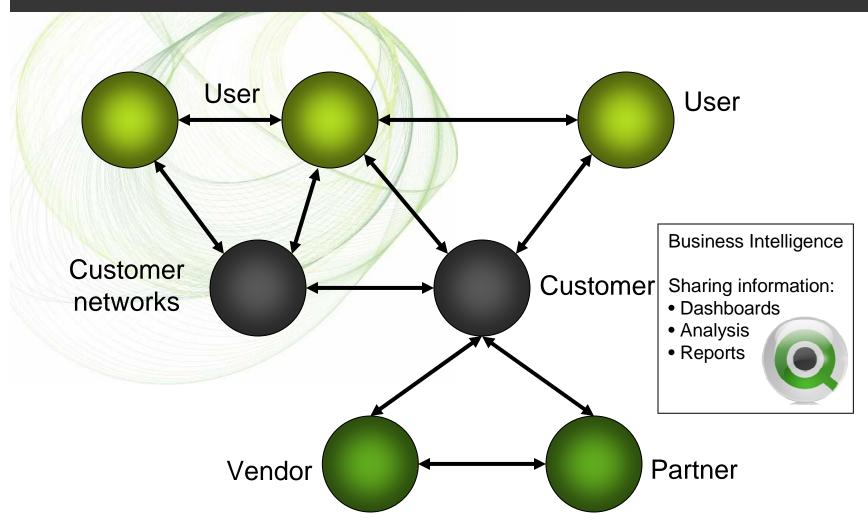
Search for information, Networks and Collaboration

Professional





There are many winners in a successful network



Be capable of making decisions: Ease of use, Speed and Flexibility



Simplicity

- 99% of end users have no training at all
- average deployment in weeks rather than months
- consider 3 months projects as long, also for:
 - Complex environments with multiple regions, datasources etc.
 - Thousands of users

Scalability

Number of records	A few years ago, 10 million records was a lot of data. Today, billions of records should be analysed in seconds.
Live users	From many unknown users in a public internet domain to hundreds or thousands of internal users.

Stability

- In Memory Technology not new, but it's the right time
- Ahead of the hardware curve for eight years
- optimizing In Memory Technology for twelve years

Flexibility


- Share of information
 - Internal and
 - with the network
- Easy to adapt, make your own
- Ad hoc queries and search
- Simple to make changes
- Near instant response time on large data volumes and thousands of users



Visit demo.qlikview.com



Experience with live demonstrations the speed, flexibility and ease of use at Demo.qlikview.com.





Thank you

Rogier Verheij Vice President

Benelux, Central & Eastern Europe, Turkey and Israel

E-mail: rogier.verheij@qliktech.com

